



WHERE LEADERS ARE MADE



PRESENTATION MASTERY

This path helps you build your skills as an accomplished public speaker. The projects on this path focus on learning how an audience responds to you and improving your connection with audience members. The projects contribute to developing an understanding of effective public speaking technique, including speech writing and speech delivery. This path culminates in an extended speech that will allow you to apply what you learned.

LEVEL ONE: Mastering Fundamentals

- ▶ Ice Breaker
- Evaluation and Feedback
- ▶ Researching and Presenting

LEVEL TWO: Learning Your Style

- ▶ Understanding Your Communication Style
- ▶ Effective Body Language
- ▶ Introduction to Toastmasters Mentoring

LEVEL THREE: Increasing Knowledge

▶ Persuasive Speaking

ELECTIVES (choose 2)

- Deliver Social Speeches
- Using Presentation Software
- ▶ Connect with Storytelling
- ▶ Creating Effective Visual Aids
- ▶ Using Descriptive Language
- ▶ Connect with Your Audience
- ▶ Make Connections Through Networking
- Focus on the Positive
- ▶ Inspire Your Audience
- Prepare for an Interview
- ▶ Understanding Vocal Variety
- ▶ Active Listening

LEVEL FOUR: Building Skills

Managing a Difficult Audience

ELECTIVES (choose 1)

- ▶ Create a Podcast
- ▶ Building a Social Media Presence
- ▶ Write a Compelling Blog
- ▶ Manage Online Meetings
- ▶ Question-and-Answer Session
- ▶ Public Relations Strategies
- ▶ Manage Projects Successfully

LEVEL FIVE: Demonstrating Expertise

- ▶ Prepare to Speak Professionally
- Reflect on Your Path

ELECTIVES (choose 1)

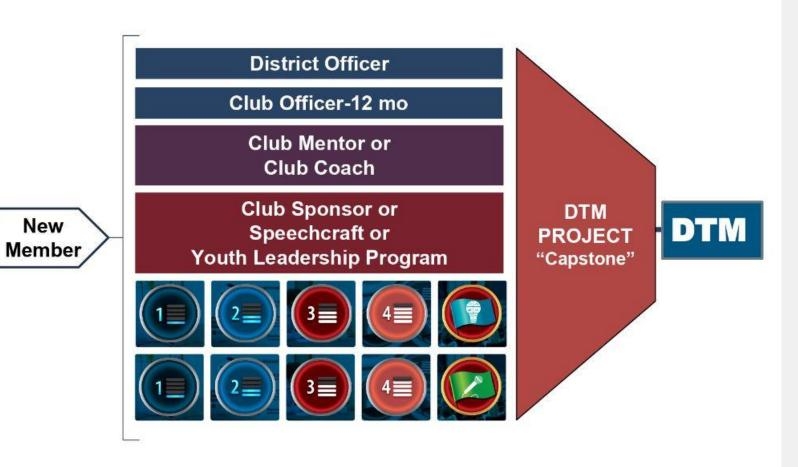
- ▶ Lessons Learned
- ▶ Moderate a Panel Discussion
- ▶ Ethical Leadership
- ▶ Leading in Your Volunteer Organization
- ▶ High Performance Leadership

The table below shows what you can expect to do at each level.

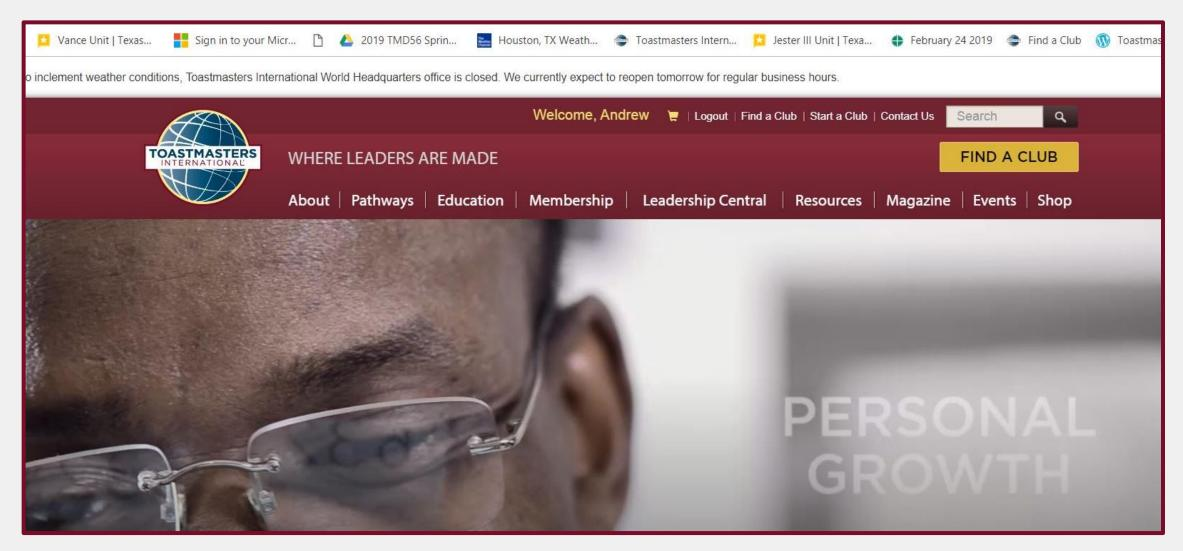
LEVEL 1 Mastering Fundamentals	LEVEL 2 Learning Your Style	Increasing Knowledge	LEVEL 4 Building Skills	Demonstrating Expertise
"Ice Breaker" "Evaluation and Feedback" "Researching and Presenting"	Two required projects + "Introduction to Toastmasters Mentoring"	One required project + a minimum of two elective projects *Serve as Topicsmaster, Toastmaster and evaluator by the end of Level 3	One required project + a minimum of one elective project	One required project + a minimum of one elective project + "Reflect on Your Path"

TOASTMASTERS INTERNATIONAL

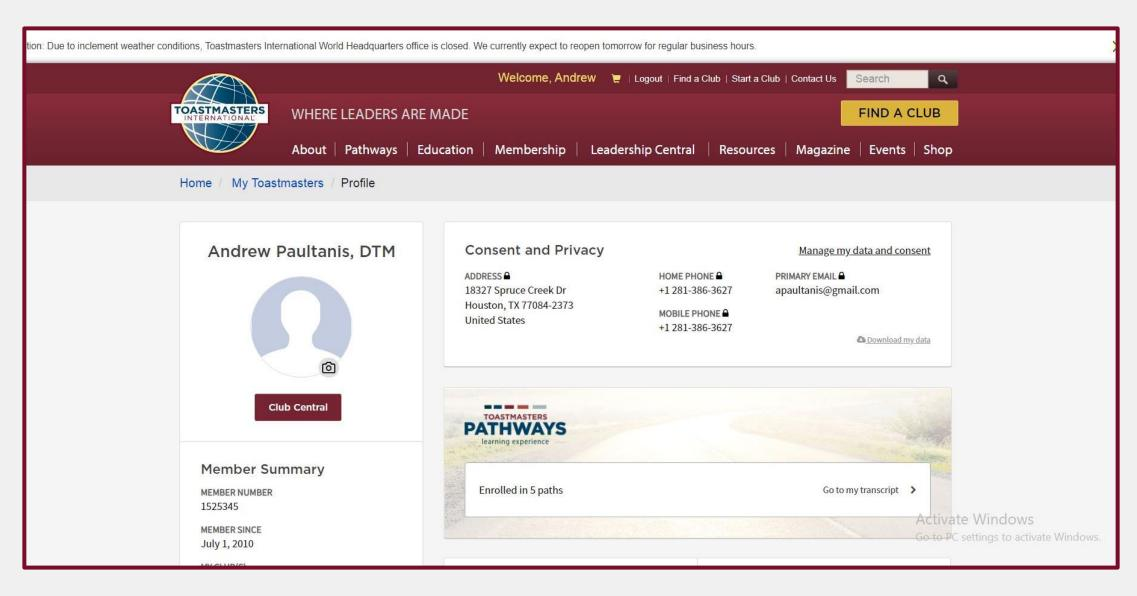
Pathways Chart to DTM

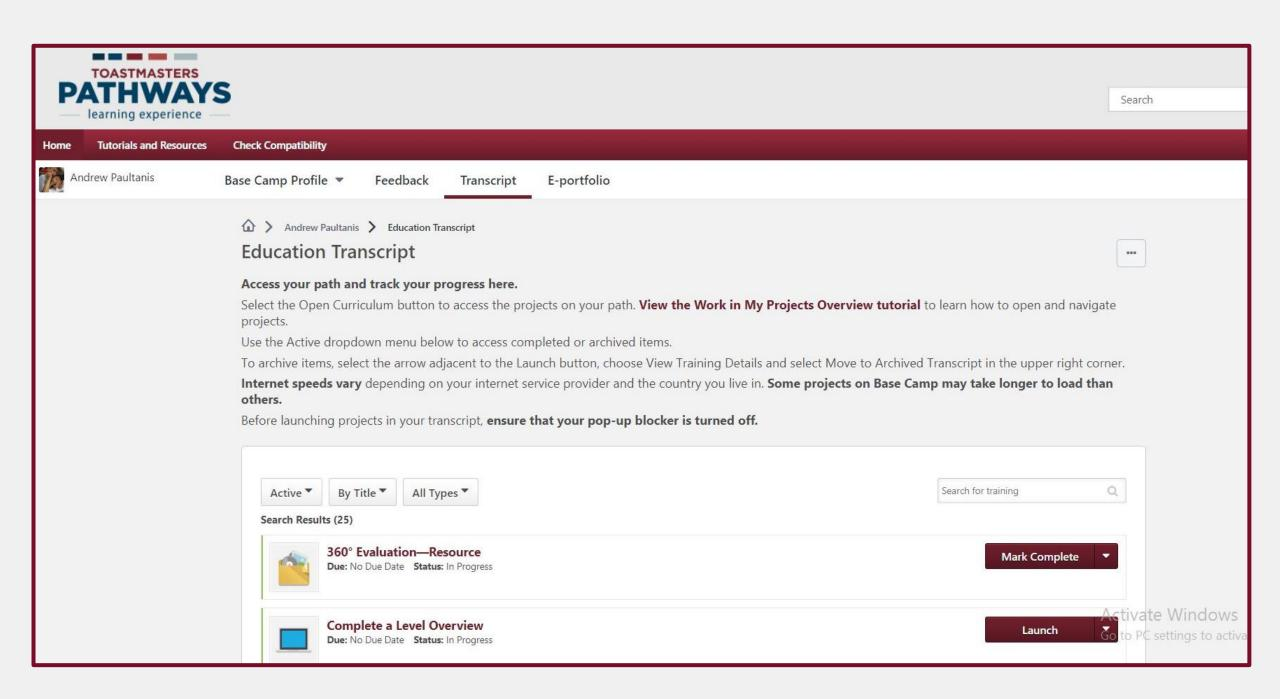


Express Lane to Your Transcript



Express Lane to your Transcript







lome

Tutorials and Resources

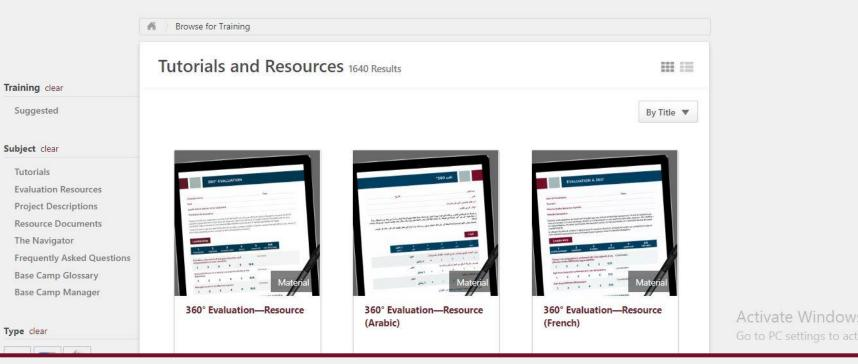
Check Compatibility



Use this page to find tutorials and resources.

Select a subject on the left of your screen to access a list of available items. Once you make your selection, a list of language options will appear below.

Find and select the item you would like to view, then select Launch. When the item opens, you will be redirected to Education Transcript. The item will be stored there for future access.





How to Evaluate



This project includes audio narration. Take a moment to confirm the audio is working properly on the device you are using and that your headphones or speakers are functioning well.

Be sure the volume is at a comfortable level before you begin.

Continue

PROJECT DESCRIPTION

Leading in Your Volunteer Organization

Required Level 5 Project – Strategic Relationships Elective Level 5 Project – Other Pathways

This project includes:

- Serving in a volunteer leadership role for a minimum of six months
- Conducting a 360° evaluation of your leadership skills
- Creating a succession plan

PROJECT DESCRIPTION

Lead in Any Situation

Required Level 5 Project: Dynamic Leadership, Team Collaboration

Elective Level 5 Project: Other Pathways

This project includes:

- Serving in a volunteer leadership role for a minimum of six months
- Conducting a 360° evaluation of your leadership skills
- Creating a succession plan